
Lounge Collection



The Boss Lounge Collection offers a wide variety of exquisitely designed seating, subtly combining contemporary style and comfort with traditional craftsmanship.


Beautiful, flexible, functional – our lounge furniture range will help turn any place into an enticing destination space.
















Tailoring

Traditions

Superb design, excellent build quality and stitch-perfect upholstering make each piece of lounge furniture by Boss Design desirable and luxurious. Meticulous attention to detail goes into the fabric patterns we create. This dedicated tailoring process brings the gorgeous, sculptural forms envisaged by our designers to the fore. At the same time, it guarantees maximum seating comfort and a delightful finish to every edge and surface.

Interior specifiers love working with Boss Design because each line in our Lounge Collection can be covered in just about any fabric and in any colour. This flexibility makes it possible to hone the atmosphere and experience with our seating harmonising perfectly with the décor. And, because we will adapt our patterns to suit your chosen fabric, you can be sure every single upholstery detail is replicated to the highest standard.







Handcrafted Luxury

High-quality upholstery and joinery are at the heart of what we do. These traditional, hands-on skills inform our design and manufacturing process from concept through to the final build of the furniture you order. Each seat and sofa we make is driven by a fresh aesthetic vision, developed iteratively and honed to its perfect form in a process that combines time-tested furniture know-how along with state-of-the-art technology.

Comfort, ergonomics and timeless visual appeal are part of the Boss Design ethos, which is reflected in every piece of lounge seating we produce. Applying superb craftsmanship and using the highest quality materials, we make furniture that lasts. Durability cuts the carbon impact of our products, while continuous innovation and experimentation ensures that each beautiful new line we introduce is among the most sustainable on the market.














Amelia

Sculptural Repose

Amelia presents a light and modern take on the classic wingback lounge chair, softening the lines between office, hospitality and home settings – its beautiful, organic form elegantly alighting wherever you choose.

Intelligently sculpted, Amelia works in harmony with other pieces across our lounge portfolio, easily migrating from formal to informal settings. The Plush edition features sumptuous, relaxed upholstery.







Bodie

Minimalist Luxury

Inspired by the refined comfort and minimalist aesthetic of Scandinavian modernism, our Bodie sofa and armchair have been designed to provide practical luxury in a softer space – somewhere to relax.

Bodie's silhouette makes an enduring first impression with the smooth curve of the cushions seamlessly merging into the sofa's strong horizontal structure resulting in a singular, organic form.

DNA

Immaculately Tailored

As its name suggests, our DNA lounge chair takes our core values of quality craftsmanship and innovation to produce luxury furnishing for the home, executive office and premium lounge spaces.

Exquisite upholstery in any material you choose, our signature floating supporting back cushion and various base and style options mean you can create DNA unique to your décor.







Flo

Devotion to Detail

Flo is an inviting sofa and chair space and high levels of comfort, along with a strong, structural aesthetic that will hold its shape for years.

Its low profile reflects a relaxed, partnership offering ample seating confident poise, while the envelope shaped arms have a soft, pillowlike contour with large pinch stitch detail on the vertical lines..



Kruze


True Style

Kruze is our homage to the heritage and craftsmanship of British manufacturing. Bold and recognisable, it's an icon in the truest sense of the word, combining tradition and modernity for a unique identity.

Available in high- and low-back editions, Kruze Lounge offers soothing lines and generous proportions for maximum comfort, with a veneered outer back in either American Black Walnut or Oak.









Manta

Grace and Poise

Elegant yet relaxed, Manta is a luxurious soft seating line with soft curves and a strong structure that blurs the distinction between workspace, hospitality and domestic environments.

The continuous flowing line that unites the arm and back is embellished with double top stitching for an exquisite touch of detail, and Manta is available with either smooth or plush back upholstery.



Maysa

Meticulous Modularity

Generously proportioned arms along with ample seat and back cushioning give Maysa an uncompromising yet soft form that commands attention in any room. This is beautiful statement seating at its finest.

Offering armchair, chaise longue, two- and three-seats along with modular corner and elegantly crafted coffee table options, Maysa's comfort and flexibility and longevity make it ideal to create a highly desirable lounge spaces







Orten

Distinguished Craft

Orten's unassuming, timeless simplicity belies the complex engineering and intelligent design that make this seating both eminently comfortable, and one of the most enduring styles in our Lounge Collection.

The ultimate in understated luxury,
Orten comes with elegant two-tiered
leg detail or a distinctive H-shaped
oak frame. Extensive modular
options are available and a widearmed edition has been developed to
extend the classics appeal.



Paloma

Embracing Form

With its sculpted, embracing form, Paloma seating is inspired by relationships and the functions of things we value in our day-to-day lives, offering a beautiful, comfortable haven in which to wait and relax.

Meticulous stitch detail and generous cushioning provide luxurious levels of comfort, while the range of bases and fabrics available make Paloma versatile enough for any lounge environment.







Sol

Delightfully Simple

Simplicity is at the heart of the design ethos behind the Sol Table Collection, which forms a graceful and sophisticated accompaniment to a wide range of seating styles.

Both the coffee table and side table begin with a tripod base. Each thin, elegant leg is perfectly rounded off with a bullnose foot, expertly finished into the tubular steel frame for a seamless finish.

Lounge Collection







AME/4 4 Star Base







Kruze

KRUL/4/PLUSH









ALP/2 Plush Skid Base

DNA Bodie



BOD/2 Compact Sofa



BOD/3 Large Sofa

Maysa

MAY/1 Armchair



DNA/2 Wooden Base

MAY/3 Large Sofa

DNA/1 Tub



DNA/3 4 Star Base



Flo

AME/1 4 Leg Base













KRUL/4/HB Walnut





KRUL/4/LB









MAY/2 Compact Sofa

ORT/3 Large Sofa





Maysa





MAY/MOD/1/850



MAY/MOD/3/ One Arm Large Sofa



MAY/MOD/CT Corner



MAY/MOD/CT/86 Table



MAY/MOD/CT/86 Large Table

Paloma

MAY/MOD/CHS



PLL/14 Leg Base





PLL/2 4 Sledge Base



PLL/3 Wooden Base





PLP/1 Plush 4 Leg Base









Orten

ORT/1 Armchair

MAN/1 Armchair

BOD/1 Armchair

Manta





ORT/1A Wide Armchair





ORT/2 Compact Sofa

Complentary Tables















sales@bossdesign.com www.bossdesign.com

Lounge Collection

boss

bossdesign.com