
# AFFORDABLE TILES



## CONTENTS



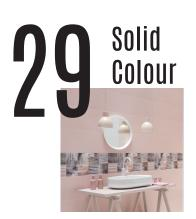




Terrazzo







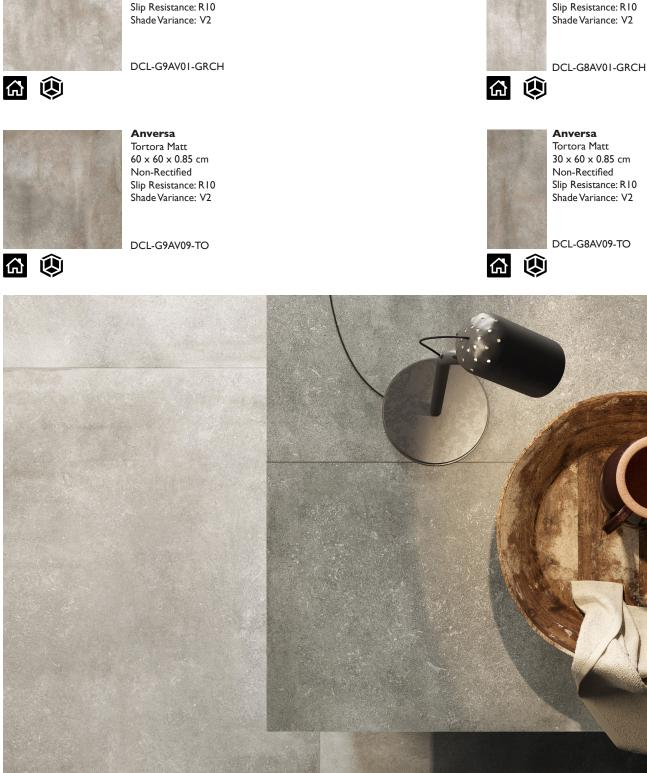
### TRANSFORM YOUR SPACE

From bathrooms, kitchens and living areas to entrance halls, patios and pools, adding carefully selected tiles to both indoor and outdoor spaces can elevate your home from being merely ordinary to simply extraordinary.

Created for price-conscious individuals who are not prepared to compromise on style or quality, the Affordable Tile Collection allows you to create beautiful interior and outdoor spaces without blowing the budget.

Sourced from leading European suppliers, our collection is curated in line with global design trends and created to work with different design aesthetics. With numerous options to choose from in a variety of stunning materials and finishes, from cement, marble and stone to wood, terrazzo and ceramic, and in different shapes and sizes, you can be guaranteed to find the perfect complement to your individual sense of style.

Be inspired by on-trend room sets, design-led mood boards and our well-stocked tile galleries at the SANIPEX A&D GALLERY located in the heart of Chelsea or visit www.sanipexgroup.com.



Anversa Grigio Chiaro Matt 30 x 60 x 0.85 cm Non-Rectified Slip Resistance: R10 Shade Variance: V2



DCL-G8AV09-TO



NOTE: All Mentioned Tiles are Coloured Body Porcelain



Anversa

Grigio Chiaro Matt

60 x 60 x 0.85 cm

Non-Rectified

Wall & Floor Use

NOTE: Outdoor Matt Tiles can Only be in Dry Areas

See Page 30 for technical information

www.sanipexgroup.com

Indoor & Outdoor Use



Timeline 60 x 60 x 0.85 cm Rectified

Bianco Matt Slip Resistance: R10 Shade Variance: VI

Timeline

Rectified

Beige Matt 60 x 60 x 0.85 cm

Slip Resistance: R10

Shade Variance: VI

DCL-G9TLI0R-BI

DCL-G9TLI0GRI-BI

Bianco Grip

Slip Resistance: R12

Shade Variance: VI



DCL-G8TLI0R-BI



**@** 

Timeline Beige Matt 30 x 60 x 0.85 cm Rectified Slip Resistance: R10

Shade Variance: VI

DCL-G8TLIIR-BG

DCL-G9TLIIR-BG





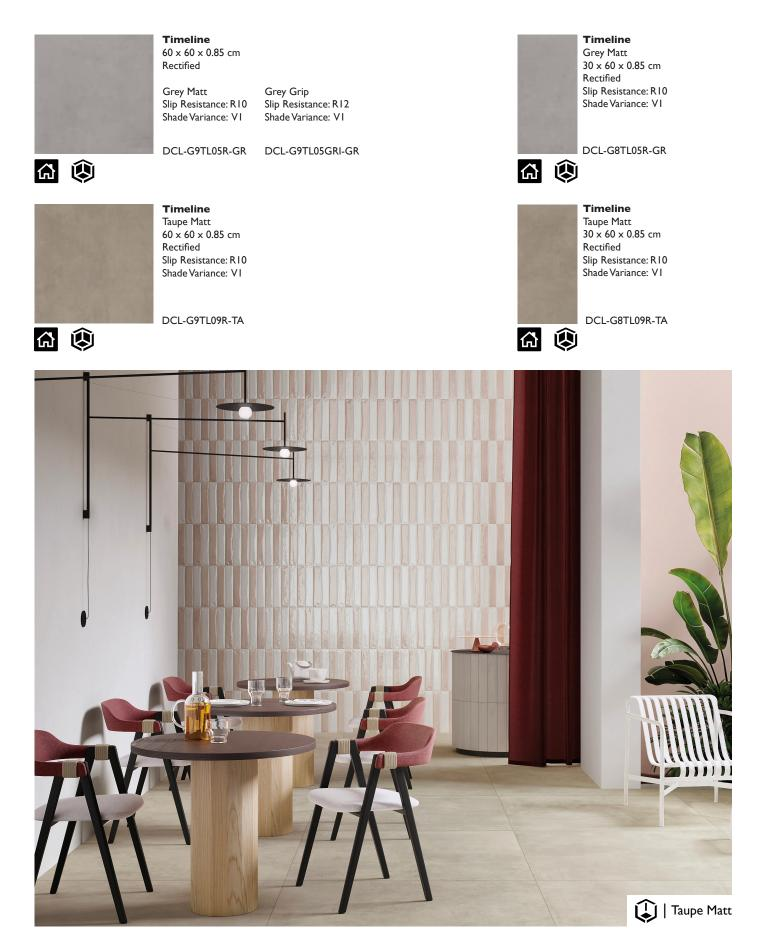
NOTE: All Mentioned Tiles are Coloured Body Porcelain



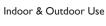
Indoor & Outdoor Use

Wall & Floor Use

NOTE: Outdoor Matt Tiles can Only be in Dry Areas



NOTE: All Mentioned Tiles are Coloured Body Porcelain





NOTE: Outdoor Matt Tiles can Only be in Dry Areas



Upgrade Bianco Natural 30 x 30 x 0.85 cm Non-Rectified 3-5 mm Slip Resistance: R10 Shade Variance: V3

DCL-G3UP10-BI




Upgrade Grey Natural 30 x 30 x 0.85 cm Mix Non-Rectified 3-5 mm Slip Resistance: R10 Shade Variance: V3 DCL-G3UPGRAY-GR



**Upgrade** Anthracite Natural 30 x 30 x 0.85 cm Non-Rectified 3-5 mm Slip Resistance: R10 Shade Variance: V3

DCL-G3UP15-AN



NOTE: All Mentioned Tiles are Glazed Porcelain



Use 😥 Wall & Floor Use



Massa Matt 79.8 x 79.8 x 1 cm Rectified Shade Variance: V2

BDT-1182079807981001



NOTE: All Mentioned Tiles are Glazed Porcelain




folled files are Glazed Forcela

Wall & Floor Use

NOTE: Outdoor Matt Tiles can Only be in Dry Areas

### MARBLE



**Pietrasanta** Matt 59.8 × 59.8 × 1 cm Rectified Slip Resistance: R9 Shade Variance: V2

BDT-1181059805981007



NOTE: All Mentioned Tiles are Glazed Porcelain



and hendloned they are Glazed fore



NOTE: Outdoor Matt Tiles can Only be in Dry Areas





#### Nordstone

Beige Matt 60 x 120 x 1 cm Rectified Slip Resistance: R10 Shade Variance: V2

CEU-NI20NSBE

#### Nordstone

Bianco Matt 60 x 120 x 1 cm Rectified Slip Resistance: R10 Shade Variance: V2

CEU-NI20NSBI



Nordstone

Grigio Matt 60 x 120 x 1 cm Rectified Slip Resistance: R10 Shade Variance: V2

CEU-NI20NSGR



NOTE: All Mentioned Tiles are Glazed Porcelain



Indoor & Outdoor Use 😥 Wa

Wall & Floor Use

NOTE: Outdoor Matt Tiles can Only be in Dry Areas



**R-evolution** Grigio Matt 80 x 80 x 1 cm Rectified Slip Resistance: R9 Shade Variance: V2

CEU-80REVGR

**R-evolution** Dark Matt 80 x 80 x 1 cm Rectified




**R-evolution** Bianco Matt 80 x 80 x 1 cm Rectified Slip Resistance: R9 Shade Variance: V2

CEU-80REVBI



Slip Resistance: R9 Shade Variance: V2

CEU-80REVDA



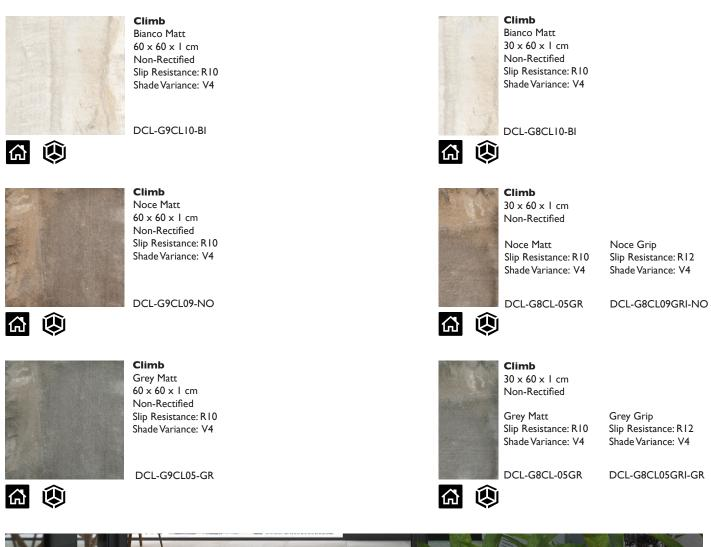
NOTE: All Mentioned Tiles are Coloured Body Porcelain



Indoor & Outdoor Use



NOTE: Outdoor Matt Tiles can Only be in Dry Areas





NOTE: All Mentioned Tiles are Coloured Body Porcelain

ፊ



Wall & Floor Use

See Page 30 for technical information


NOTE: Outdoor Matt Tiles can Only be in Dry Areas



Wals

Dark Matt 60 x 120 x 1 cm Rectified 2 mm Slip Resistance: R9 Shade Variance: V2

CEU-120WALDA



NOTE: All Mentioned Tiles are Coloured Body Porcelain



oor Use 🛛 度




NOTE: Outdoor Matt Tiles can Only be in Dry Areas



**Gardena** Bianco Matt 60 x 60 x 0.85 cm Rectified Slip Resistance: R9 Shade Variance: V2

DCL-G9GR10R-BI





NOTE: All Mentioned Tiles are Coloured Body Porcelain



Indoor & Outdoor Use 👔 🕅 W

Wall & Floor Use

See Page 30 for technical information

NOTE: Outdoor Matt Tiles can Only be in Dry Areas



Gardena Beige Matt 60 x 60 x 0.85 cm Rectified Slip Resistance: R9 Shade Variance: V2

DCL-G9GR01R-BG



Gardena Nero Matt 60 x 60 x 0.85 cm Rectified Slip Resistance: R9 Shade Variance: V2





Gardena Beige Matt 30 x 60 x 0.85 cm Rectified Slip Resistance: R9 Shade Variance: V2



Gardena



Nero Matt 30 x 60 x 0.85 cm Rectified Slip Resistance: R9 Shade Variance: V2

DCL-G8GR08R-NE



NOTE: All Mentioned Tiles are Coloured Body Porcelain



Indoor & Outdoor Use



NOTE: Outdoor Matt Tiles can Only be in Dry Areas



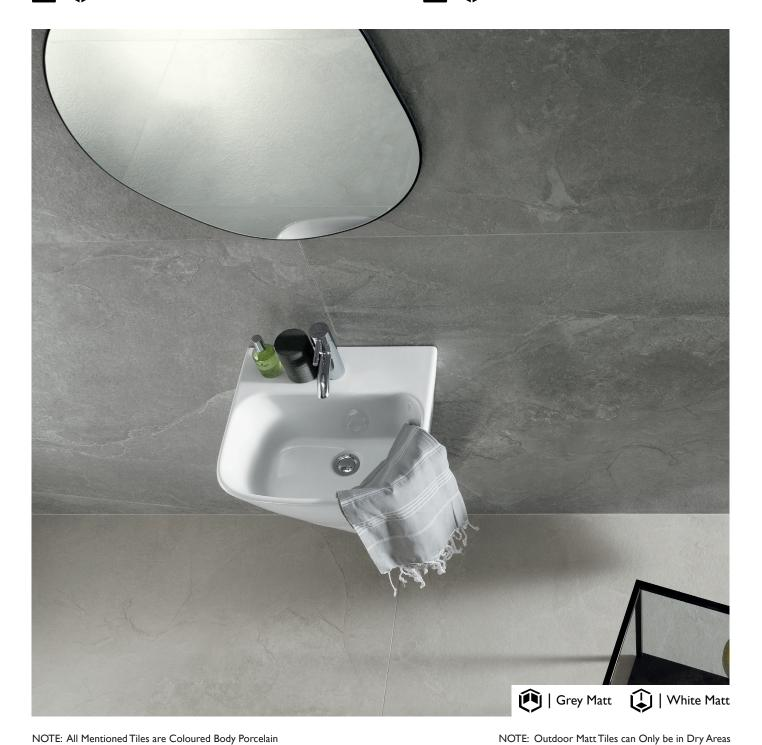
**Grand Cave** White Matt 80 x 80 x 1 cm Rectified Slip Resistance: R10 Shade Variance: V3

BDT-218079807981028



**Grand Cave** Grey Matt 80 x 80 x I cm Rectified Slip Resistance: R10 Shade Variance: V3

BDT-218079807981031




NOTE: All Mentioned Tiles are Coloured Body Porcelain



Wall & Floor Use Indoor & Outdoor Use

See Page 30 for technical information



CEU-120ECOGR



NOTE: All Mentioned Tiles are Coloured Body Porcelain



Indoor & Outdoor Use

Wall & Floor Use

NOTE: Outdoor Matt Tiles can Only be in Dry Areas

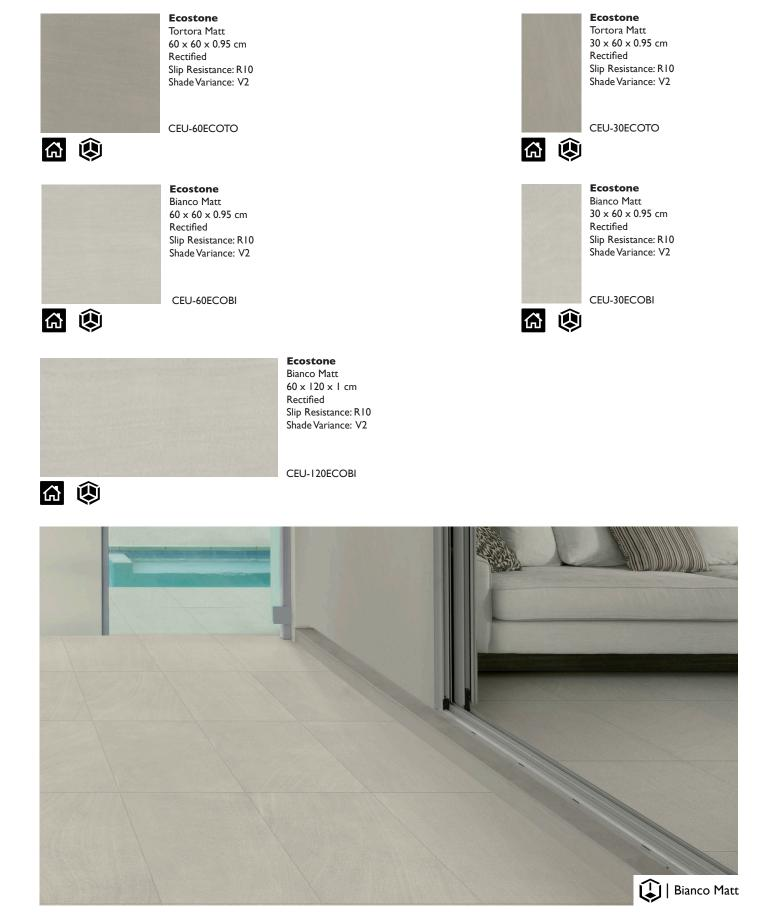
See Page 30 for technical information

Grigio Grip

Slip Resistance: RII

Shade Variance: V2

CEU-30ECOGRG



NOTE: All Mentioned Tiles are Coloured Body Porcelain



Indoor & Outdoor Use



NOTE: Outdoor Matt Tiles can Only be in Dry Areas

See Page 30 for technical information



Foreste D'italia Beige Matt 20 x 120 x 0.85 cm Rectified Slip Resistance: R9 Shade Variance: V3






NOTE: All Mentioned Tiles are Glazed Porcelain



Indoor & Outdoor Use



NOTE: Outdoor Matt Tiles can Only be in Dry Areas



NOTE: All Mentioned Tiles are Glazed Porcelain



Indoor & Outdoor Use Wall & Floor Use

See Page 30 for technical information

NOTE: Outdoor Matt Tiles can Only be in Dry Areas

### WOOD



DCL-21BU06R-MG




NOTE: All Mentioned Tiles are Glazed Porcelain



Indoor & Outdoor Use



NOTE: Outdoor Matt Tiles can Only be in Dry Areas



NOTE: All Mentioned Tiles are Glazed Porcelain

ධ



Wall & Floor Use

NOTE: Outdoor Matt Tiles can Only be in Dry Areas

See Page 30 for technical information

## WOOD

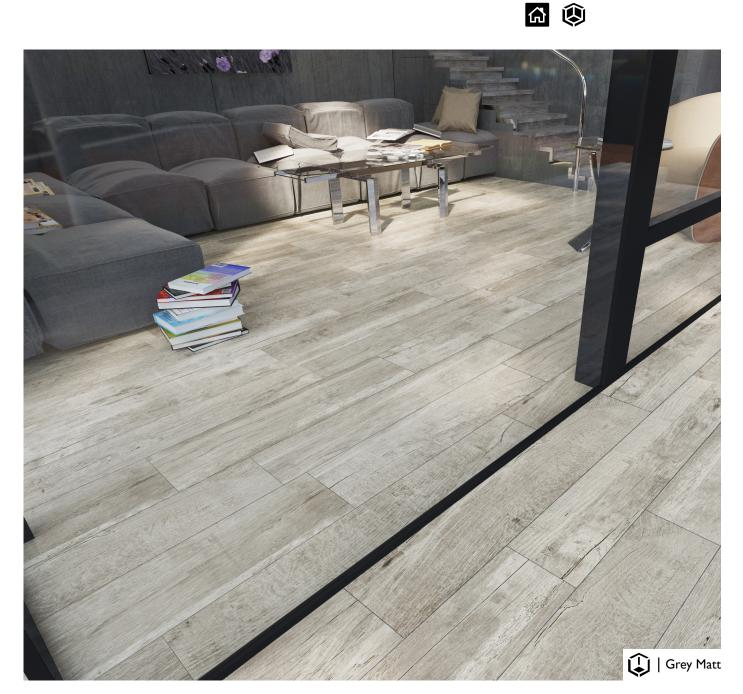


Monteverde Grey Matt 20 x 80 x I cm Non-Rectified Slip Resistance: R9 Shade Variance: V3

DCL-27MN05-GR







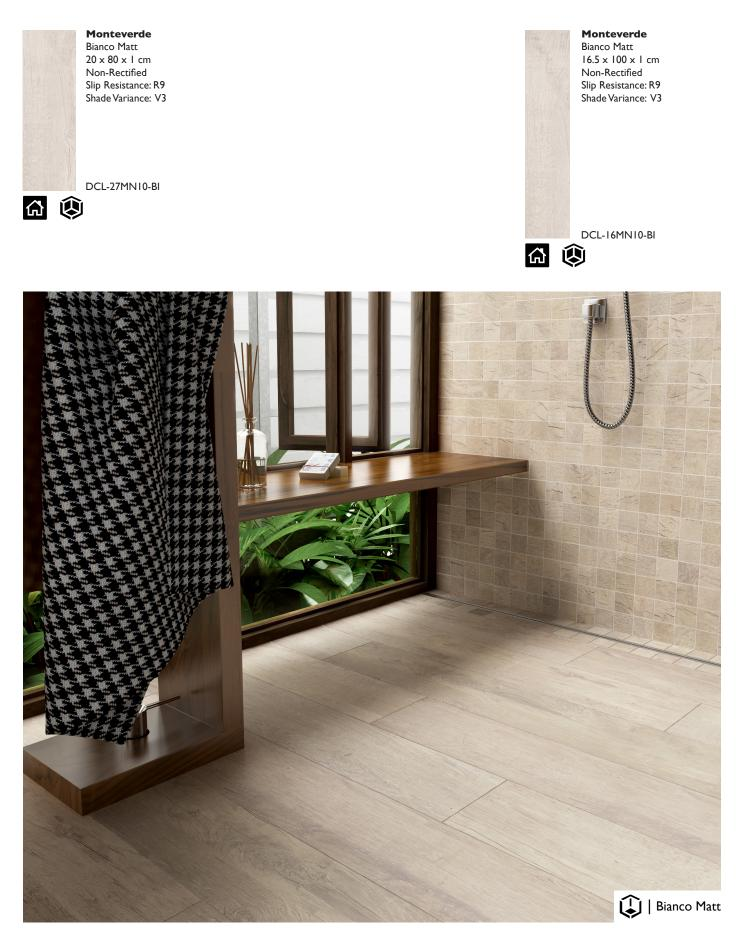
NOTE: All Mentioned Tiles are Glazed Porcelain



Indoor & Outdoor Use



NOTE: Outdoor Matt Tiles can Only be in Dry Areas



NOTE: All Mentioned Tiles are Glazed Porcelain



Wall & Floor Use

NOTE: Outdoor Matt Tiles can Only be in Dry Areas

See Page 30 for technical information




Beige Matt 20 x 80 x 1 cm Non-Rectified Slip Resistance: R9 Shade Variance: V3

DCL-27MN01-BG





DCL-16MN01-BG



NOTE: All Mentioned Tiles are Glazed Porcelain



Indoor & Outdoor Use

Wall & Floor Use

NOTE: Outdoor Matt Tiles can Only be in Dry Areas

Monteverde



NOTE: All Mentioned Tiles are Glazed Porcelain

Monteverde



and the are Gidzeu FORCE

Wall & Floor Use

NOTE: Outdoor Matt Tiles can Only be in Dry Areas

See Page 30 for technical information

## TERRAZZO



**Frammenti** Azzurro Macro Matt 20 x 20 x 0.85 cm Non-Rectified Slip Resistance: R9 Shade Variance: V2 DCL-20FR02MA-AZ





Bianco Macro Matt 20 x 20 x 0.85 cm Non-Rectified Slip Resistance: R9 Shade Variance: V2 DCL-20FR10MA-BI



Frammenti

Nero Macro Matt 20 x 20 x 0.85 cm Non-Rectified Slip Resistance: R9 Shade Variance: V2 DCL-20FR08MA-NE



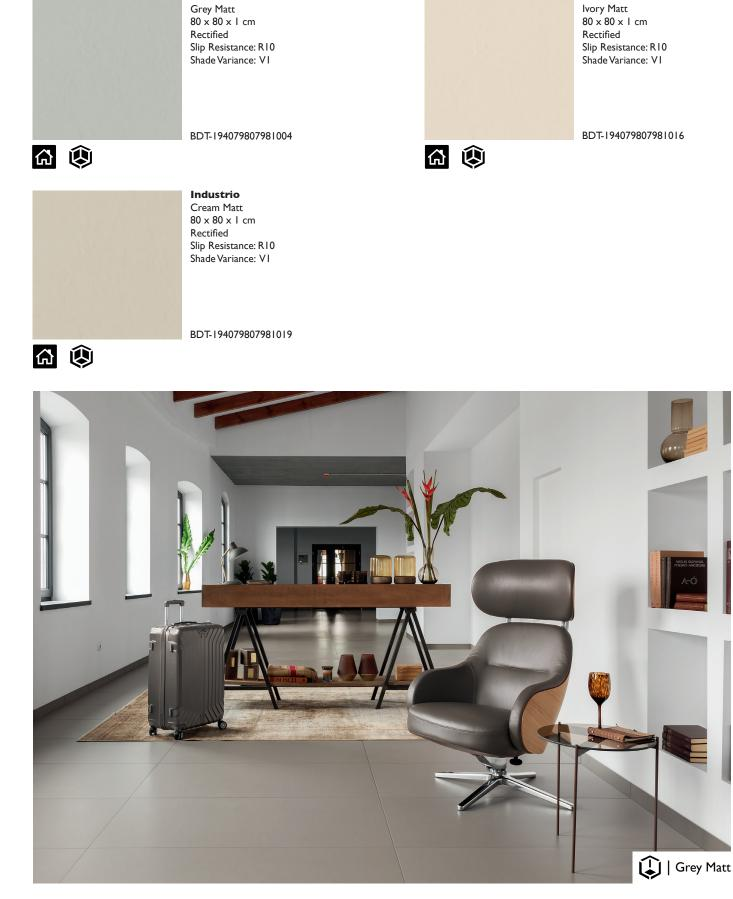
NOTE: All Mentioned Tiles are Glazed Porcelain

Indoor & Outdoor Use



NOTE: Outdoor Matt Tiles can Only be in Dry Areas

Industrio



NOTE: All Mentioned Tiles are Coloured Body Porcelain



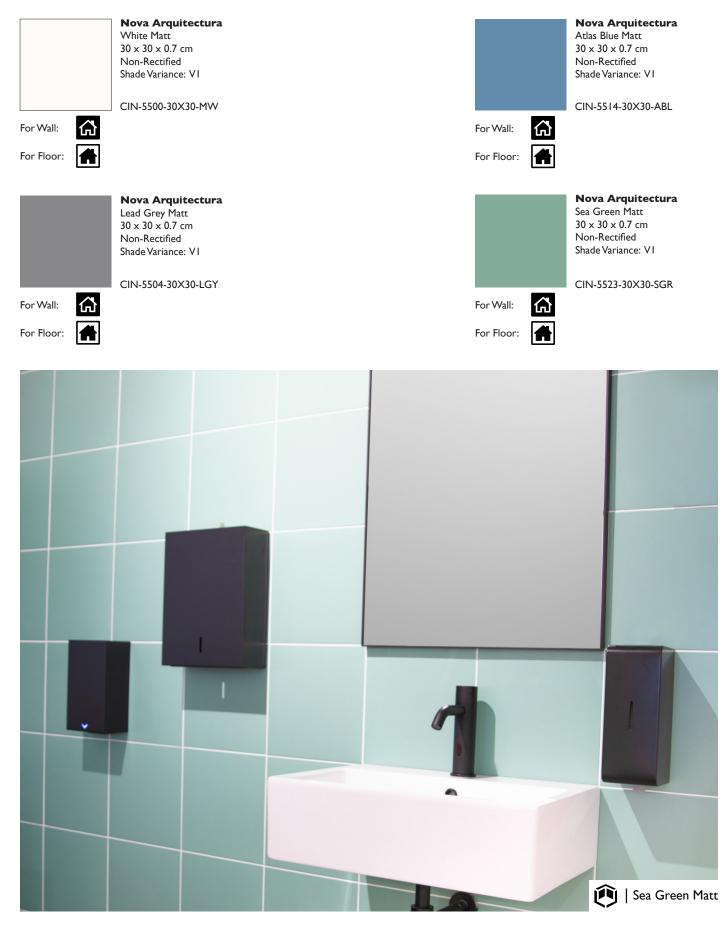
Indoor & Outdoor Use 😥 Wall &

Wall & Floor Use

Industrio

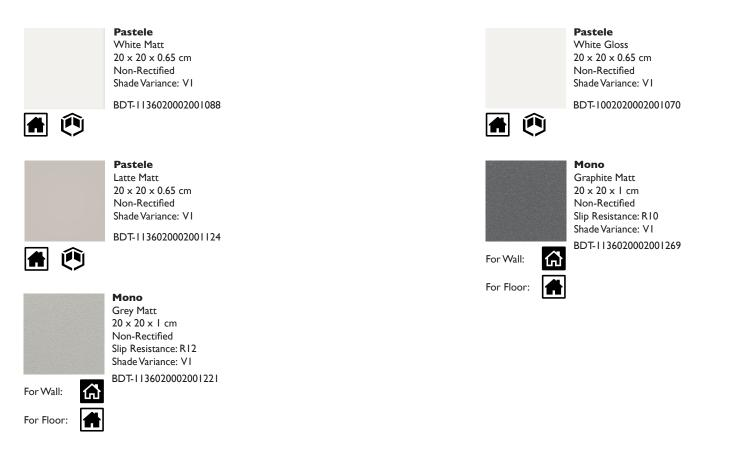
NOTE: Outdoor Matt Tiles can Only be in Dry Areas


See Page 30 for technical information



NOTE: All Mentioned Tiles are Glazed Porcelain







Wall Use

NOTE: Pastele Tiles are Ceramic, and Mono Tiles are Glazed Porcelain

h Indoor Use








NOTE: All Mentioned Tiles are Coloured Body Porcelain



Indoor & Outdoor Use

Wall & Floor Use

## SOLID COLOUR



NOTE: All Mentioned Tiles are Ceramic

Indoor Use 🛛 🔃 Wall Use

See Page 30 for technical information

#### Advice on laying, grouting and maintenance

#### IMPORTANT NOTE: TILES SHOULD BE LAID AND GROUTED ONLY BY PROFESSIONAL TILE LAYERS.

#### Tiling

Follow the simple rules below to guarantee perfect tiling results:

- I) Check the floor slab is flat where the tiles are to be fitted.
- 2) Ensure that the tiles are correct as per it's intended use before laying.

3) Dry lay the tiles, ensure intended lay-out will be achieved, mix if necessary by taking them from several boxes to achieve best results, before actual installation.

4) Use the correct adhesive and application tools, apply as per it's manufacturer's recommendation.

5) For installing wall tiles, it is highly recommended to use class C2 adhesives, in compliance with the European standard EN 12004. Specifically, recommended is a white glue for nonslip ceramic covering materials.

6) For top-class results, add an elasticator, taking care to follow the manufacturer's instructions to the letter, and apply an even layer of glue on the underside of the tile. The thickness of the glue can be adjusted using the toothed side of the trowel.

7) Do not leave air pocket between substrate and the tiles.

8) Follow recommended joint for tiles.

9) Handle the tiles with care before and during tiling.

#### Grouting

Use matching grouts – follow recommended joint space. The tiler should strictly follow the grout manufacturer's instructions on application and cleaning.

#### Cleaning

Use cleaning tools that are perfectly clean themselves. Always rinse off surfaces. Use clean water alone if the surface is washed frequently.

#### **Recommended Joints:**

Outdoor	5-6 mm approx,		
Rectified (Indoor)	Minimum 2 mm		
Non-Rectified (Indoor)	3-4 mm approx.		
Haxagon or similar shapes	3-5 mm approx.		Max
Modular pattern( mix of sizes)	3-5 mm approx.		1/3
For tiles more than 30cm width,	with a lengthwise tiling layout,		

maximum 1/3 offset between panels.

For more information please contact our sales team.

#### **Dimensions Tolerance**

Porcelain -Technical Specifications		Standards	Values Required	D	
				Non-Rectified	Rectified
		Length and Width		±0,6% ,max 2mm	±0,3%, max 1mm
Sizes Dimensions	Thickness	100	±5%, max 0,5mm	±5%, max 0,5mm	
	Wedging	- ISO - 10545-2	±0,5%, max 2mm	±0,3%, max 1,5mm	
	Straightness of the edges		±0,5%, max1,5mm	±0,3%, max 0,8mm	
		Flatness		±0,5%, max 2mm	±0,4%, max 1,8mm

#### **Tile Application**















**CERAMIC SPECIFICATIONS** 

- INDOOR -WALL -WATER ABSORPTION 5-10% -SOFTER & EASIER TO CUT



PORCELAIN SPECIFICATIONS

- INDOOR & OUTDOOR -WALL & FLOOR -WATER ABSORPTION 0.1-0.5% -STRONG AND IMPERVIOUS

**V SHADE** 

Nuances / Shade & Aspect Variation of tiles in the same collection



V2 - Moderate Variation

VI - Minimal Variation



V3 - High Variation

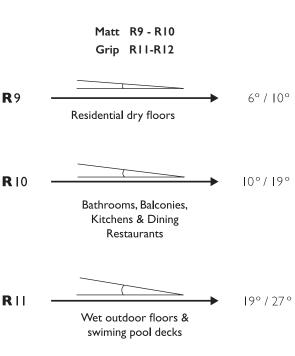
V4 - Random Variation

NOTE: FOR TECHNICAL DETAILS OF YOUR SELECTED TILES PLEASE CONTACT OUR SALES TEAM



What is R (non slip) rating?

INTERNATIONAL STANDARD OF RAMP TESTING ON RESISTANCE TO SLIPPING OF TILES WHEN EXPOSED TO DIFFERENT LEVEL OF MOISTURE



27°/35°

Ramps & drive ways

#### TERMINOLOGY

#### Rectified

Tiles with straight edges, allows tiling arrangements with very narrow joints.



**R**12

#### Calibre

It's the facial dimension (size) and is measured with a tool called a caliper. Using different caliber sizes results in a variation in grout joint widths.




#### Water Absorption

Measurement of how much moisture a tile is likely to absorb on on-going basis.

#### Stain Resistance



Method applicable to all working surfaces of tiles to determine their resistance to stains after 24 hours of applying a staining agent.



#### OUR SHOWROOMS

SANIPEX A & D GALLERY 648 Kings Road, Chelsea, UK +44 2075536999 info@sanipexgroup.co.uk



SPX-AFF-2021A4-B-GY